# SONY



# HVR-HD1000U

Digital High Definition HDV Camcorder



A new camcorder has been created to meet the growing demand from users who are looking for mobility and professional appearance.

The HVR-HD1000U features a shoulder-mount design and black matte body similar to that of professional camcorders; making it perfect for weddings, corporate communications, colleges, universities and sporting events where appearance makes a difference.

Premium design characteristics and high-definition HDV™1080i recording are the main features of this new one-piece shoulder camcorder, ideal for working videographers on a budget.

A built-in down-converter creates DV material, perfect for standard DVD productions. Plus, a special still photo mode is ideal for producing DVD cases and making wedding photo albums.

Whether you are recording weddings and corporate communications or helping students make a documentary, the HVR-HD1000U is the best



## HDV - the Accessible HD Recording Format

# HD can be Recorded on DigitalMaster professional tape as well as consumer MiniDV.

Video and television technology, as well as viewer preferences, are moving from standard definition




(SD) to high definition (HD) - just like black and white television moved to color in the past.

HD has almost twice the number of scanning lines available than SD. This means you can see much sharper detail and finer image quality when your work is viewed on a HD display monitor. The HVR-HD1000U adopts the HDV format for HD recording. The HDV format allows you to shoot approximate 63 minutes of HD video on a miniDV cassette tape\*1.

There are two standards of HDV format. One is HDV720p and the other is HDV1080i, which has 1,080 scanning lines and is used by most broadcasters already using HD. Sony has adopted the HDV1080i standard for all its HDV products.  $^{\star 2}$ 







Picture Quality





HDV Recording

- \*1 When the PHDVM-63DM DigitalMaster<sup>34</sup> mini cassette tape is used. The PHDVM-63DM is Sony's recommended tape for HDV recording. The recording data rate of HDV 1080i format is almost the same as that of DV format.
- $^{\ast}2$  This brochure refers to the HDV1080i specification as the HDV format.

#### Full Compatibility with your Current DV System

The HVR-HD1000U offers benefits for SD productions, as well as HD. It is easy to use HDV recordings for your current DV editing work. The HVR-HD1000U has a down-conversion feature that outputs converted DV signals through the i.LINK connector\*3 to your current

DV non-linear editing system, while retaining an HD master on the tape for future use. Furthermore, the HVR-HD1000U offers a DV recording mode (4:3 or 16:9\*a), which can



SD Editing / Monitoring (4:3)

provide a recording time of approximately 120 minutes in LP mode.\*5

HD Recording (16:9)



\*4 Squeezed recording.

Down conversion

i.LINK / Analog output



Letter Bo

Edge Crop

\*3 I.LINK is a trademark of Sony used only to designate that a product contains an IEEE 1394 connector. Not all products with an I.LINK connector will necessarily communicate with each other. For information on compatibility operating conditions, and proper connection, please refer to the documentation supplied with any device with an I.LINK connector. For information on devices that include an I.LINK connection, please contact your nearest Sony office.

- \*5 When a DVM80PRL standard miniDV cassette tape is used. If you record in LP mode, pictures may appear mosaic-like or sound may be interrupted when you play back the tape on other camcorders or VCRs.
- \*6 Letter box mode is not available from the i.LINK connector.

#### HVR-DR60 Brings HDV to IT Workflows

The optional external HVR-DR60 Hard Disk Recording Unit gives you a hybrid operation, where video and audio are recorded simultaneously to hard disk drive (HDD) and tape. The HDV or DV images are recorded as movie files in the HDD for quick nonlinear editing, enabling the operator to archive the source tape as soon as the shoot is finished.



HVR-DR60 (Hard Disk Recording Unit)


# High-quality Imaging System

#### 1/2.9-inch ClearVid CMOS Sensor™

The next generation of Sony imaging sensor, the ClearVid CMOS Sensor used in the HVR-HD1000U camcorder, is quite unique and different from current CMOS technology.

The ClearVid CMOS Sensor uses a unique pixel layout rotated 45 degrees to provide high resolution and high sensitivity. This pixel layout technology is also used in higher end professional camcorders. The ClearVid CMOS Sensor, coupled with an Enhanced Imaging Processor™ (EIP), generates stunning images. Moreover, thanks to the CMOS technology, bright objects do not cause vertical smear.





Larger pixel size
 Unique 45° angle
 pixel layout

ClearVid CMOS Senso Vertical smear



CCD

#### Optical 10x zoom by Carl Zeiss Vario-Sonner T\*™lens

The HVR-HD1000U camcorder can adapt to a wide range of shooting situations and features a Carl Zeiss Vario-Sonner T\* lens with 10x optical zoom, as featured on higher end professional HDV camcorders. The T\* lens coating suppresses unwanted reflections and faithfully reproduces colors for professional-looking results.



with T\* coating



without T\* coating

#### Super SteadyShot® (Optical) Image Stabilizer

The Super SteadyShot (Optical) feature of the HVR-HD1000U is an image stabilizer using an active optical lens method that functions

without any deterioration in image quality. The lens itself shifts vertically and horizontally to compensate for the polarized light axis in real time.



# **Professional Design**

#### Shoulder-mount design

The HVR-HD1000U is lightweight and easy to use even for beginners, it provides a professional camcorder shoulder-mount design allows for easy balance and stable operation.



#### Wide Clear Photo LCD plus™ Monitor on Viewfinder Unit Provides Easy Viewing

A large, freely rotating 2.7-inch\* type LCD screen is located on the top of the viewfinder unit to provide easy viewing when the HVR-HD1000U camcorder is in a



low-level position or on a tripod. This also makes it easy for a director or client to see what the camera operator is shooting. The LCD uses 211,200 dots widescreen Clear Photo LCD plus device that provides proper brightness and a high level of color reproduction.

DC power input

Adjustable shoulder pad

S VIDEO

VIDEC 

\*viewable area measured diagonally



Rec indicator light





Camera Control Ring

A special camera control ring is located on the lens unit of the HVR-HD1000U camcorder. Any one of the following functions can be assigned to the ring for easy adjustment:

- \* Focus (default)
- \* Brightness
- \* Shutter
- \* Video: 1/4~1/10000 sec.
- \* Photo: 1/4~1/500 sec.
- \* AE Shift
- \* WB Shift

# **Ergonomically Designed Handle**

The ergonomically designed handle of the HVR-HD1000U camcorder contains a convenient record button and zoom control, essential for low position shooting. There are two cold shoes on the front and rear of the handle. You can attach two accessories like the HVL-LBP Battery Video Light and HVR-DR60 Hard Disk Recording Unit.







- i.LINK connector LANC connector
- Headphone jack



123,200 dots Color EVF

#### Other Features

# Long Operating Time With infoLITHIUM™ L Series Battery

The HVR-HD1000U camcorder uses standard infoLITHIUM L series batteries, like the DSR-PD170, HVR-Z1U, and HVR-V1U. With the NP-F970, a maximum operating time of approximately 10 hours can be achieved thanks to the power management system and low power consumption of the ClearVid CMOS Sensor.



NP-F970 (optional)

#### Smooth Slow Rec

The Smooth Slow Rec function of the HVR-HD1000U camcorder enables slow-motion playback by capturing images at four times faster than the normal field rate (240 fields/s). In this mode,

quad-speed images are captured for three seconds, stored in the built-in buffer memory, and then recorded to tape (in either HDV or DV format) as slow-motion pictures lasting 12 seconds.\*7

\*7 When using this function, the resolution of the camera image is decreased. Sounds can not be recorded while shooting in this mode.

#### Super NightShot Function

The Super NightShot function of the HVR-HD1000U camcorder OFF





ON

uses a built-in infrared light emitter that allows you to record an object in zero lux light levels. It also enables night-time monitoring and surveillance.

### **Diverse Range of Photo-creation Functions**

While the HVR-HD1000U doesn't contain all the features you'd find in a higher end professional camcorders, such as DVCAM recording/playback, XLR audio connectors, and TC preset menu, it does boast a diverse range of photo-creation functions. These photo-creation functions are available at the touch of a button. You can store high-quality still images on Memory Stick Duo™ media\*s, and then use them to design DVD cases, website content, news, etc.

\*8 Memory Stick Duo media is not supplied.

#### Photo Mode

In Photo mode of the HVR-HD1000U camcorder, you can take 6.1-megapixel, 2848 x 2136-quality, 4:3-aspect images.

#### **Dual Rec**

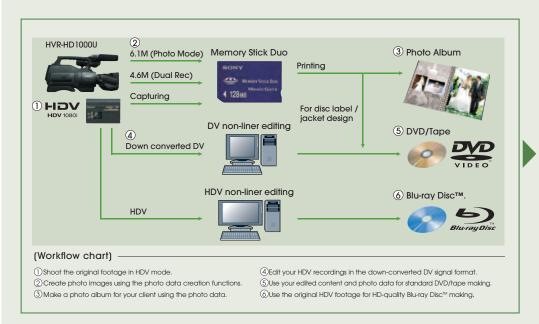
You can take 4.6-megapixel (16:9-aspect) photos while you are shooting HDV video simply by pressing the photo button.

#### Capturing from recorded video

In case you missed the perfect timing for your still photo while videotaping, you can capture and save still frames from recorded video by just pressing the photo button of the HVR-HD1000U camcorder during playback. HDV footage will give you a 1.2-megapixel, 1440 x 810 pixel still image of that magic moment.

### Workflow Using HDV Shooting and Photo Data Creation

For working videographers starting out with a limited budget, the HVR-HD1000U camcorder provides flexibility and an amazing selection of features like HDV shooting and photo data creation. Even if you are still using SD for your projects, HD is the way of the future. Down-conversion allows you to shoot in HD to create a high-quality master tape and still use your existing DV nonlinear editing system and SD display monitor for playback and viewing.



Your Client

#### **Options**

#### HVR-DR60

An external Hard Disk Recording Unit with a 60GB capacity and 4.5 hours of recording time for HDV, DVCAM\*, and DV.



HVL-LBP LED video light using infoLITHIUM L series battery.



RM-1BP A LANC remote controller with variable speed zooming.



VCT-PG11RMB

A multi-purpose mid-spreader tripod with RM-1BP.



VCL-HG0737C



VCL-HG1737C



PHDVM-63DM Sony's recommended





2NP-F970

infoLITHIUM L series rechargeable battery pack (two packs)

NP-F570/770/970 infoLITHIUM L series

rechargeable battery

AC-VQ1050B AC adaptor/charge

UWP-C1/C2/C3 **UHF Synthesized Wireless** Microphone Package

VMC-IL4408A/ IL4415A/IL4435

i.LINK cable (4pin-4pin)

VMC-IL4615/4635 i.LINK cable (4pin-6pin 1.5m/3.5m)

VMC-30VC

3m Component Video Cable

VMC-30FS 3m Multi AV Cable VMC-15HD/30HD HDMI cable (1.5m/3m)

VF-37CPK S Filter Kit

\*HVR-HD1000U doesn't have DVCAM recording/playback capability.

### **HVR-HD1000U Specifications**

Camera section		
Lens		Carl Zeiss Vario-Sonnar T* zoom lens, 10x
		(optical), f = 5.4 to 54 mm, filter diameter: 37 mr
Focal length	16:9 video mode	40 to 400mm*1
	4:3 video mode	49 to 490mm*1
	16:9 photo mode	40 to 400mm*1
	4:3 photo mode	37 to 370mm*1
Focus System		Auto,manual(Ring/Panel)
Imaging system		1/2.9-inch, ClearVid CMOS Sensor system
Maximum still image recording		MAX. 6.1M (2848 x 2136) (4:3)
Gross pixels		Approx. 3200K pixels
Effective pixels	16:9 video mode	Approx. 2280K pixels
	4:3 video mode	Approx. 1710K pixels
	16:9 photo mode	Approx. 2280K pixels
	4:3 photo mode	Approx. 3040K pixels
Shutter Speed	Auto Slow ShutterON	1/30-1/250
	Auto Slow ShutterOFF	1/60-1/250
	Manual	1/4-1/10000 (Still Image: 1/4-1/500)
	Scene Selection	1/2-1/500
	Super NightShot	1/4-1/100
	Color Slow Shutter	1/2-1/250
	Smooth Slow Rec	1/240-1/960
Minimum illumination	Auto Slow ShutterON	5 lux(1/30 Shutter Speed)
	Auto Slow ShutterOFF	11 lux(1/30 Shutter Speed)
VTR section		
Recording format		HDV1080/60i, DV/DV(LP)480/60i (NTSC)
Play out/Down conversion format		HDV1080/60i, DV/DV(LP)480/60i (NTSC)
Playback/Recording time	HDV/DV SP	Max. 63 min with PHDVM-63DM cassette
	DV LP	Max. 94.5 min with PHDVM-63DM cassette
Connectors		
Component video output		RCA Pin x3
Composite video output		RCA Pin x1
S-Video output		mini-DIN 4-pin x1
HDMI output		HDMI connector

HBMBM:		111111111111111111111111111111111111111
HDV/DV input/output		i.LINK interface (IEEE 1394, 4-pin connector)
Audio output		RCA Pin x2 (L,R)
Audio input		Stereo mini jack (Φ3.5 mm), ECM-PS1 external
		shot-gun stereo microphone is supplied.
Headphone		Stereo mini jack (Φ3.5 mm)
LANC		Stereo mini-mini jack (Φ2.5 mm)
USB		TYPE B connector
DC Input		AC-L100 AC adaptor is supplied.
Others		
LCD viewfinder		0.27-inch type*2, approx. 123,200 dots, 16:9 aspect ratio
LCD monitor		2.7-inch type*2, Clear Photo LCD plus, approx. 211,200
		dots, hybrid type, 16:9 aspect ratio, touchscreen
Speaker		Ф16mm
General		
Weight (w/o Tape,Battery,etc)		6 lb 0 oz (2.7Kg)
Weight (w/Battery)*3	NP-F570	6 lb 10 oz (3.0Kg)
	NP-F770	6 lb 13 oz (3.1Kg)
	NP-F970	7 lb 1 oz (3.2Kg)
Power Requirements (AC adaptor/Battery)		8.4V / 7.2V
Power Consumption	HDV	4.6W / 5.0W
(VF/VF+LCD)	DV	4.4W / 4.8W
Operating temperature		32 to 104 °F (0 to 40 °C)
Storage temperature		-4 to 140 °F (-20 to +60 °C)
Supplied Accessory		AC adaptor AC-L100
		Rechargeable Battery Pack NP-F570
		AV Cable
		Lens Cap (small)
		Lens Hood
		Microphone
		Windscreen
		Large size eye cup
		cargo size eye cup

- \*1 These values are calculated to be equivalent to the 35 mm film.
- \*2 Viewable area, measured diagonally.
- \*3 Inluding a battery and a tape (60min.)